News Date: March 06, 2017

CITY LEAD WATER SERVICE LINE MAP NOW AVAILABLE

The Columbus Department of Public Utilities has submitted and received approval from the Ohio Environmental Protection Agency (OEPA) for a <u>lead service line map</u> that meets the requirements of HB 512 passed by the state legislature last year. The map is intended to show residents the possible presence of publically owned lead service lines that provide water to homes, businesses, and other structures.

"The map is useful in providing a very general indication where lead service lines can be found in Columbus and within our service area," said John Ivanic, Public Utilities Assistant Director. "But as helpful as the map is, we wanted to go beyond the letter of the law and provide more detailed information to our 1.2 million customers."

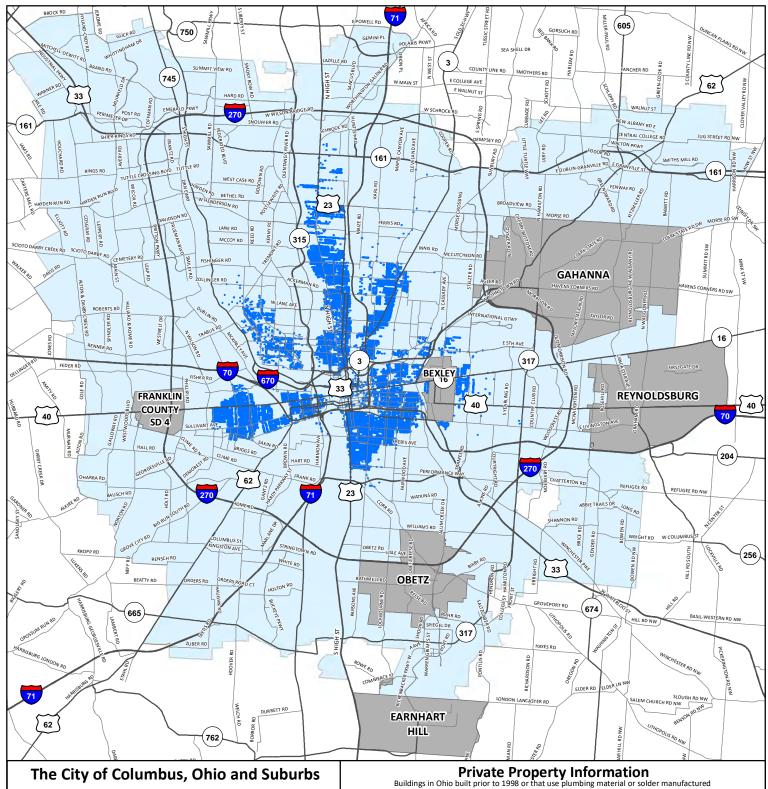
That is why the department has created an interactive map (https://columbus.maps.arcgis.com/apps/webappviewer/index.html?id=a2afaed47dbd41059b1399fb60b51586) that allows the user to view publically owned lead service lines. The map allows the user to search by address or scroll to a street level view while providing links to information to reduce exposure to lead in drinking water.

Because the city continually uses an optimized corrosion control program that treats the drinking water leaving all three water plants, OEPA-mandated testing of the Columbus water continues to show no lead in the water leaving our plants. Lead can enter the water from household brass fixtures, lead pipes or lead solder, and most lead exposure in children can be traced to paint used in older homes.

If a homeowner knows they have lead pipes there are a number of simple steps to reduce further exposure to lead:

- 1. Run the tap to flush your pipes: The most effective way to reduce exposure to lead is to run the tap for at least 30 seconds if you haven't used it for six hours or more.
- 2. Clean your faucet aerator: Lead particles from pipes, fittings or solder can get trapped in the screen on the end of your faucet. Remove and clean aerators every few months.
- Use cold water for cooking and drinking: Lead dissolves more easily in hot water. Use only cold water for cooking, drinking or making baby formula. Boiling water does not remove lead. Flushing hot water tanks periodically is advisable.
- 4. Know how your home is wired: A grounding wire attached to pipes may cause materials to corrode more. Check with a licensed electrician to see if there is another location for this wire.
- 5. Have your home tap water tested: Contact the Ohio EPA for a list of certified labs that test for lead in water by calling 614-644-2752 or visiting the OPEA's website at epa.ohio.gov/ddagw/labcert.

For more information, call the Water Quality Assurance Lab at 614-645-7691, or view the <u>Tips to Reduce Exposure to Lead in Water</u> publication.



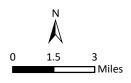
The City of Columbus, Ohio and Suburbs **Publicly Owned Lead Services - 2022 Map**

Area Likely to Contain Publicly Owned Lead Services

City of Columbus Water Service Area

Other Public Water System (contact your provider for supply information)





before 1998 may have materials with greater than 8% lead and are at a higher risk of contributing lead to the drinking water than materials manufactured after 1998. In addition, buildings built and plumbing materials manufactured after 2014 were required to have less than 0.25% lead by weight and have the lowest risk for contributing lead to the drinking water. It should be noted however that, although prohibited, some use of leaded solder or leaded components may have occurred after the prohibitions became effective.

For additional information and an interactive web map go to: https://www.columbus.gov/utilities/water-protection/wqal/Lead-in-Drinking-Water/

> The City of Columbus, Ohio contact information: Email: utilityleadrep@columbus.gov Phone: 614-645-7691

 $\label{thm:constraints} \text{Every reasonable effort has been made to ensure the accuracy of this information.} \text{ The City of Columbus assumes no}$ liability arising from use of this information. THIS INFORMATION IS PROVIDED WITHOUT WARRANTY OF ANY KIND, expressed or implied.

How Can Lead Affect My Health?

Exposure to lead can be harmful. A build-up of lead in the body can cause damage to the brain or kidneys, or interfere with the production of red blood cells that carry oxygen to all parts of the body. The greatest risk is to infants, young children and pregnant women.

Your doctor can perform a blood test to determine if you or your child have been exposed to lead. Columbus Public Health's Lead Poisoning Prevention program also offers lead testing and medical follow-up services for children in Columbus and Worthington.

Call 614-724-6000 or visit columbus.gov/publichealth/programs/ Lead-Poisoning-Prevention.



Home Water Treatment Systems

If you are considering a home water treatment device, it is important that you chose the right product for your intended use. Home water treatment devices have limitations and require periodic maintenance and replacement. Reverse osmosis and distillers can effectively remove lead from drinking water. If using a filter, filters must meet NSF/ANSI Standard 53 for "Drinking Water Treatment Units - Health Effects" for the removal of lead. However, all lead reductions

product claims should be verified. Water softeners have little to no effect on lead reduction.

Additional Resources

Columbus Public Health columbus.gov/lead 614-645-8191

US EPA's Safe Drinking Water Hotline

epa.gov/safewater/lead 800-426-4791

City of Columbus Lead Service Line Map

columbus.gov/utilities/waterprotection/wqal/Lead-In-Drinking-Water 614-645-7691

Ohio EPA Certified Labs for Lead Testing

epa.ohio.gov/static/Portals/28/documents/labc ert/Combined-Lab-List.pdf

Ohio EPA - Learn about Lead

epa.ohio.gov/monitor-pollution/pollutionissues/learn-about-lead

NSF International

NSF.org 800-673-8010

AWWA - Drinktap

Drinktap.org


Contact Us

City of Columbus Water Quality Assurance Lab 614-645-7691

WaterQuality@columbus.gov

Fall 2023

Reducing Exposure to Lead in Water



Is Lead in Columbus Water?

There is **no detectable** lead in:

- The water pulled from the reservoirs and wells that supply your drinking water,
- The treated water that leaves the city's three drinking water plants, or
- The water delivered to your home through the distribution system.

How Can Lead Get In Drinking Water?

Some water service lines, home plumbing (pipes, fittings, solder) and plumbing fixtures contain lead. As water sits in household plumbing over long periods of time, such as overnight or during work and school hours, lead can leach into the water.

Water line breaks and repairs in areas with lead service lines may cause disruptions in water quality, including discolored water and/or potentially a temporary increase in lead levels in drinking water.



Water Quality Information

The U.S. EPA action level for lead in water is currently 15 parts per billion (ppb). During this last testing period more than 90% of the homes tested were below the level of detection (1 ppb).

Columbus continues to be in compliance with all state and federal requirements on lead in drinking water, including the lead and copper rule. For more information about water quality please see the latest Consumer Confidence Report at columbus.gov/ccr or

call the **Columbus Water Quality**Assurance Lab at 614-645-7691.

Sources of Lead in Homes

Lead is a common, natural metal found throughout the environment and is used in many commercial products.

Common sources of lead exposure include:

- Lead contaminated dust or soil.
- Lead based paint (banned since 1978).
- Some lead and copper plumbing materials, particularly prior to 1989, and brass fixtures prior to 2014.
- Certain types of pottery, pewter, jewelry and cosmetics.

The most effective way to limit exposure to lead in drinking water is to flush the tap for at least 30 seconds to 3 minutes if the water has not been used for several hours (6 or more).

Ways to Reduce Lead in Your Water

As a standard practice, the USEPA recommends the following actions to reduce possible lead exposure in drinking water:

- If water has not been used for several hours, run the tap until there is a noticeable temperature drop. Then, run water for 30 seconds to 3 minutes before using it for drinking and cooking. This helps flush water that may have contained lead that may have leached from plumbing.
- Use cold water for cooking, drinking and preparing baby formula. Boiling the water will not reduce lead.
- Clean your faucet aerators regularly.

For additional information, visit drinktap.org or epa.gov/safewater/lead.

NEW

Scan to Complete our Service Line Material Survey



Know your Plumbing Materials

- Homes built prior to the mid-1950s may still have a lead service line, unless the water service line has been replaced.
- Homes built prior to 1989 may have copper pipe with lead solder.
- Plumbing fixtures (like faucets) made prior to 2014 may contain up to 8% lead.

Complete our Service Line Survey to determine and report your service line material type! Call 614-645-7691 for questions or to request a paper version of the survey.

How does Columbus Treat for Lead?

Columbus has a very effective program that protects pipes from corrosion. Certified water operators adjust the water's chemistry (pH) and add zinc orthophosphate to the treated water. The treatment process makes the water less corrosive and creates a coating in the pipes to serve as a barrier. This prevents conditions that can cause lead to leach into the water.

As required by Ohio EPA, 50 homes in Columbus are tested to ensure that the corrosion protection program continues to perform well. In addition, various sites are voluntarily tested monthly for lead, and the finished water at our three drinking water plants is tested regularly for corrosivity.